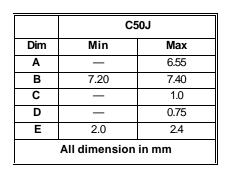
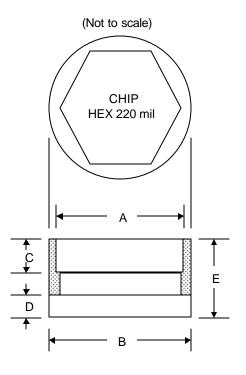


RECTIFIER CELL



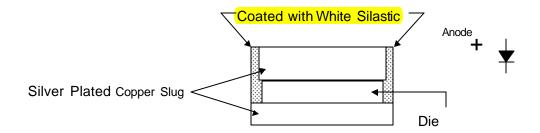


Rating and Electrical Characteristics @T_A=25C unless otherwise specified

Characteristics	Symbol	C50J	Unit
Peak Repetitive Reverse Voltage Working Peak Reverse Voltage DC Blocking Voltage	VRRM VRWM VR	600	V
RMS Reverse Voltage	VR(RMS)	420	V
Average Rectified Output Current @T _C = 125C	ю	50	А
Non-Repetitive Peak Forward Surge Current 8.3ms Single half sine-wave superimposed on rated load (JEDEC Method)	İFSM	500	А
Peak Forward Voltage Drop @ I _F = 80A	VFM	1.0	V
Peak Reverse Leakage Current At Rated DC Blocking Voltage @T _A = 25C	I RM	3.0	А
Operating and Storage Temperature Range	TJ, TSTG	-40 to +150	С

Mechanical Data

- Case: Protect with Silicon Rubber
- Terminal: Slug, Cu with Ag Plated
- Polarity: Indicated by Large Slug on Cathode Side
- Chip: Glass Passivated Die Construction
- Solder Preform: 95Pb / 5Sn



Note:

- 1. Corners of chip not extend beyond electrode.
- 2. Top and bottom surfaces free of residue.